Rujje Rcycc

RG-EST350 V2 5GHz Dual-stream 802.11ac 5KM Wireless Bridge


DATASHEET



Highlights

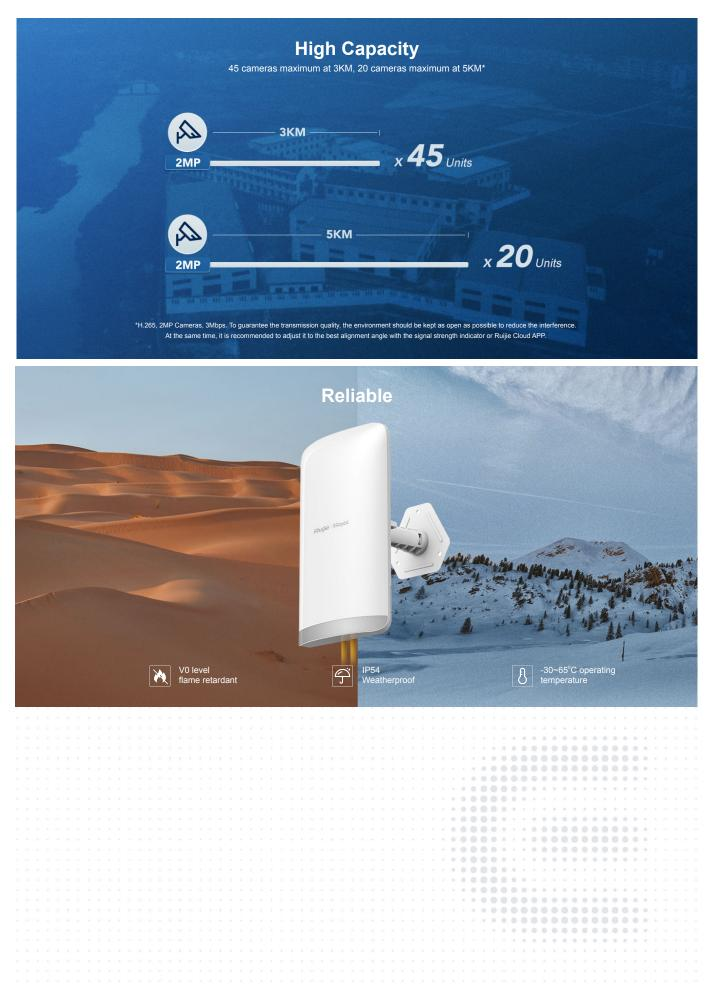
- RG-EST350 V2 can easily transmit data from 5KM away in real time
- Automatic pairing at long distance, without complex alignment
- IP54 Weatherproof, -30°C~65°C guarantee stable operating at outdoor environment
- Support maximum 45 x 2MP cameras loading at 3KM, 20 x 2MP cameras loading at 5KM
- Visually Intuitive statistics monitoring on Ruijie cloud, easy maintenance at remotely








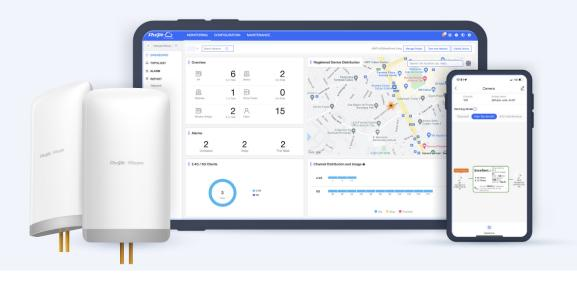








Cloud, Make Your Business Easy





	Basic	
Radio Design	5 GHz Single-Band Dual-Stream	
Operating Band	802.11a/n/ac: 5.150~5 .350GHz, 5.470~5.725GHz , 5.725~5 .850GHz (country specific)	
Antenna	Directional antennas, 15 dBi	
Polarization	Horizontal: 31°, Vertical: 14°	
Bridging Distance	5 KM (recommended)	
Spatial Streams	2x2, MU-MIMO	
Memory/Flash	128 MB/8 MB	
Maximum Throughput	Up to 867 Mbps at 5 GHz	
Ports	2 10/100/1000Base-T Ethernet ports, port 1 with Passive PoE	
Max. Transmit Power	≤400 mW(26 dBm) (adjustable)	
IP Rating	IP54	
Lightning Protection	4 KV	
Installation	Wall-mounted/ Pole-mounted	
Weight	0.5 kg	
Dimensions (D x W x H)	230 mm × 132 mm × 48 mm	
Software Features		

Software Features		
IPv4		
802.1Q VLAN	\checkmark	
Multi-VLAN Transparent Transmission	\checkmark	
ARP	256	
Max. Concurrent Connections	8000	
Ping	\checkmark	
Traceroute	\checkmark	



Software Features		
IPv4		
Unicast traffic	\checkmark	
DHCP Client	\checkmark	
DNS Client	\checkmark	
Static IP address	\checkmark	
IP Collision Avoidance	\checkmark	
Management IP	192.168.120.1	
	Routing	
Default Route	\checkmark	
Wireless		
SSID/SSID Hiding	\checkmark	
Password	Open / WPA-PSK / WPA2-PSK / WPA/WPA2-PSK	
RSSI	-58 dBm@1KM -66 dBm@3KM -70 dBm@5KM	
Performance	230 Mbps@1KM(HT40) 200 Mbps@3KM(HT40) 150 Mbps@5KM(HT40)	
One-Click Optimization	\checkmark	
DFS	\checkmark	
Local Forwarding	\checkmark	
WLAN QoS	WMM	
Management		
Zero Provisioning on Cloud	QR-Code / Serial Number	
CWMP(TR069) Support	\checkmark	
Point-to-Point	\checkmark	

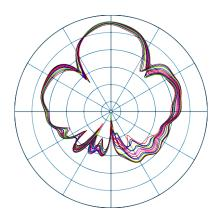


Software Features		
Management		
Point-to-Multipoint	Recommended 3	
Self-Organizing Network	Max. 200 wireless bridges	
AP/CPE Switchover	\checkmark	
Interface Configuration	\checkmark	
Country Code	176 countries support, details refer to Country&Region Code reference	
Clock setting	\checkmark	
Time Zone	\checkmark	
Maintanance		
Alarm	IP address conflict / SSID / Offline	
Diagnostics	\checkmark	
Reboot	\checkmark	
Reset	\checkmark	
	Cloud Features	
Remote Access	\checkmark	
Remote Reboot	\checkmark	
Statistics Monitoring	\checkmark	
Working mode	Normal / High performance / Anti-interference	
Remote SSH	\checkmark	
Remote EWeb	\checkmark	
Camera Reference		
3Mbps Video Bit Rate	50 Units/1KM 45 Units/3KM 20 Units/5KM	

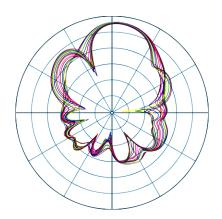


Software Features		
Camera Reference		
4-5Mbps Video Bit Rate	30 Units/1KM 25 Units/3KM 12 Units/5KM	
6Mbps Video Bit Rate	20 Units/1KM 13 Units/3KM 8 Units/5KM	
Hardware Features		
	Physical Features	
LED indicator	LEDs indicate the bridging quality: LED off: No bridging One LED blinking: <-75dBm One LED on: -75dBm< RSSI <-73dBm One LED on and one LED blinking: -73dBm< RSSI <-71dBm Two LEDs on: -71dBm< RSSI <-68dBm Two LEDs on and one LED blinking: -68dBm< RSSI <-64dBm Three LEDs on: >-64dBm	
Hardware Button	1 reset button	
Power Supply	12 VDC power supply or 24 VDC Passive PoE	
Power Consumption	< 9W	
Environment	Operating temperature: -30°C to 65°C (-22°F ~ 149°F) Storage temperature: -40°C to 85°C (-40°F ~ 185°F) Operating humidity: 5% to 95% (noncondensing) Storage humidity: 5% to 95% (noncondensing)	
MTBF	> 250,000H	



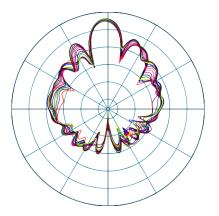


Vertical Azimuth

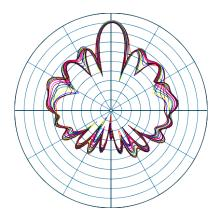


Horizontal Azimuth

Package Contents



Vertical Elevation



Horizontal Elevation

Device	RG-EST350 V2 * 2
Mounting Bracket	2
Hose Clamps	2
Universal Joint Assemblies	2
Power supply	Power adapter * 2
User Manual	1
Wall Anchors	6
Phillips Pan Head Screws	8
Package Weight	2.3 kg
Package Dimension (w x d x h)	490 mm * 363 mm * 80 mm

Rujje Rcycc

Redefine your easy network

Copyright ©2000-2022 Ruijie Networks Co., Ltd. All rights reserved.

No part of this document may be reproduced or transmitted in any form or any means without prior written consent of Ruijie Networks Co., Ltd.

Notice

This content is applicable only to regions outside the China mainland. Ruijie Networks Co., Ltd. reserves the right to interpret this content.

The information contained herein is subject to change without notice. Nothing herein should be construed as constituting an additional warranty. Ruijie Networks Co., Ltd. shall not be liable for technical or editorial errors or omissions contained herein.



Ruijie Networks Co., Ltd Floor 11, East Wing, Zhongyipengao Plaza, No.29 Fuxing Road, Haidian District, Beijing China Website: https://www.ruijienetworks.com