





Extended Wall Mount Door Holder

Model:YD-602

Basic Instruction

Dual Voltage Selectable (12VDC or 24VDC) Emergency Release Button/Test Button Wall Mounting Direction

Low Current Consumption Reliable Fail-Safe Mechanism **Durable and Silence Operation**

Specifications

Size: 80Lx80Wx105H(mm)

Voltage: 12/24VDC+10%(Adjustment)

Current Draw: 12V/140mA 24V/70mA

Optional: Manual door release button

Surface Temp: ≤+20°C

• Operating Temp: $-10 \sim +55 \degree (14-131F)$

Weight: 1.0kg

Holding Force: 50kg(110Lbs)

Suitable for: All Kinds of Single(Double)

Smokeproof Doors

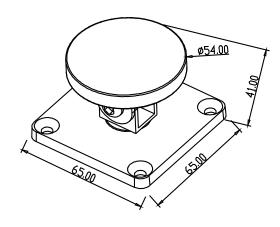
■ Suitable Humidity: 0~95%

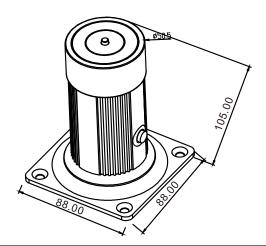
Finishes for Shell: High Temperature Paint

Environmental Protection Zinc

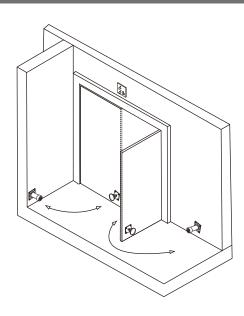
Finishes for Armature: Chromium

Dimension





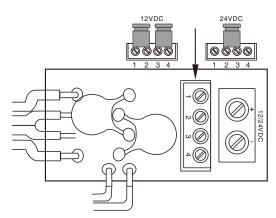
Installation



12/24V Adjustable

Remarks:

- 1. The default setting is 24VDC.
- 2. If user want to connect with 12VDC, operating as below:
- (1) Pull those two jumpers out. It is showed 4 pins here.
- (2) To set up 12VDC, insert one jumper on the position of 1 and 2, second jumper on the position of 3 and 4.



www.yli.cn We create security